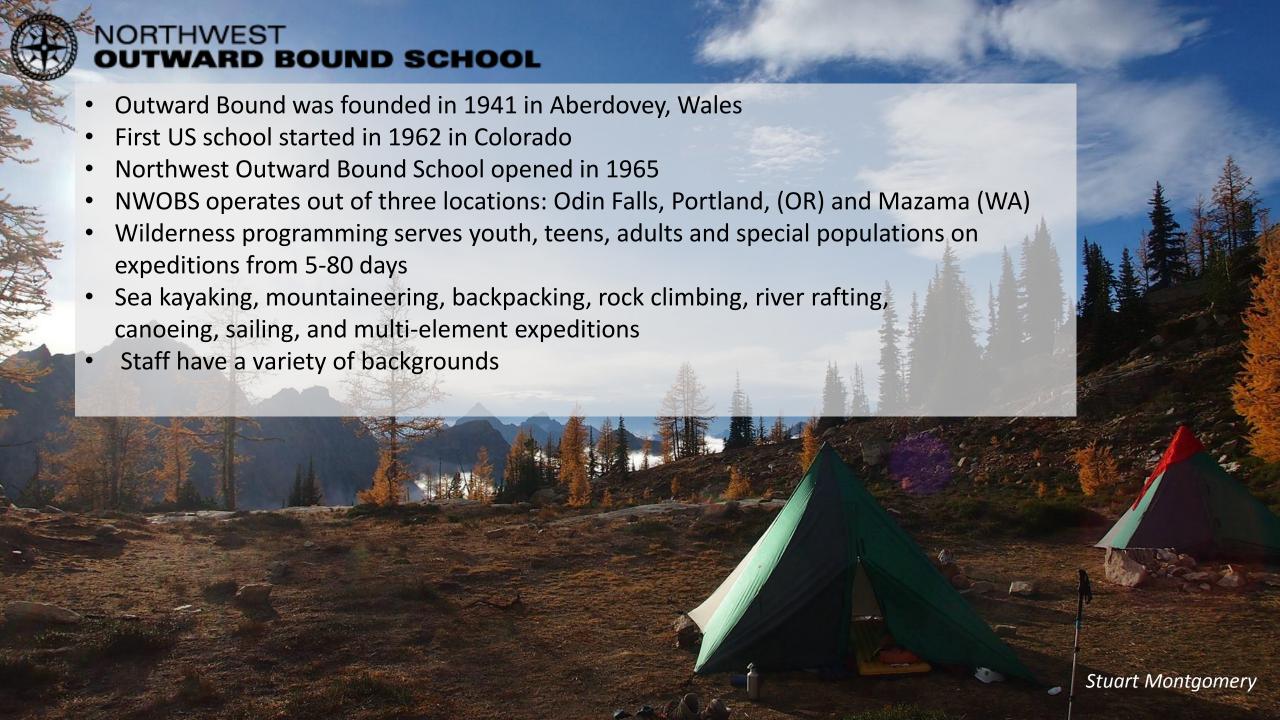


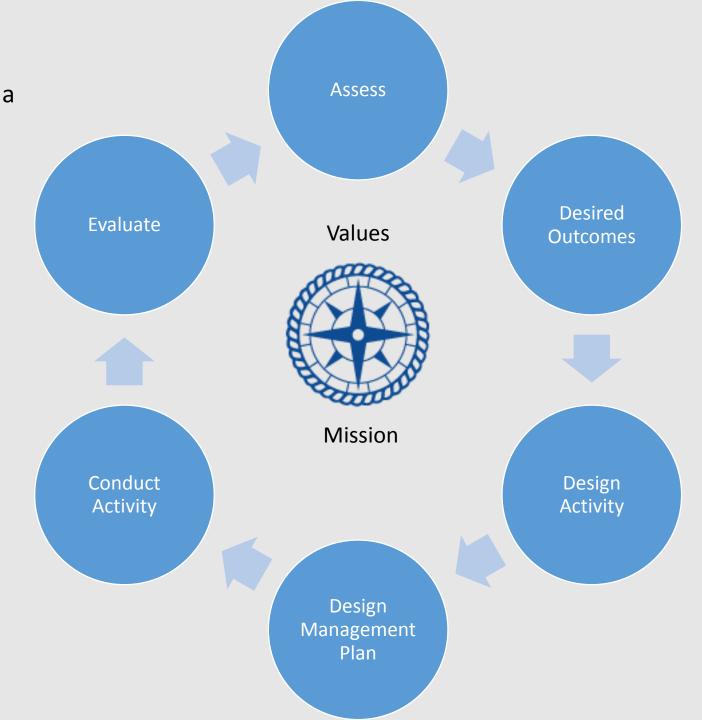
The Outcome Model

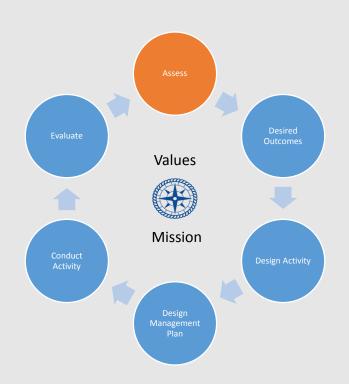
a tool for designing and managing activities





The Outcome Model is a tool that is useful to safely manage an impactful activity, lesson, or technical objective.







Assess

Staff

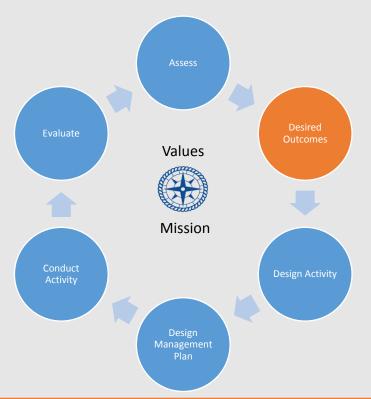
- What are the strengths of each instructor or guide?
- Development areas?
- Relationship, power dynamic
- Communication styles

Students/participants

- What do they need and want to get out of it?
- What is their individual and collective skill and comfort?
- How is their self-assessment?
- Group culture

Risk

- Subjective and objective risks of the terrain, weather, group
- Human factors—assumptions, ego, group dynamics
- Has the group been assessed in the conditions?

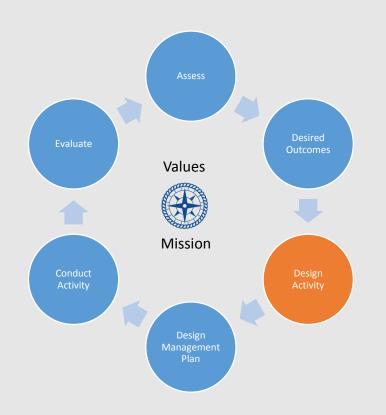




Desired Outcomes

Do your desired outcomes support your values and mission?

- Technical
- Interpersonal
- Educational

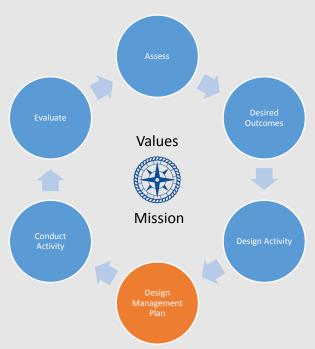




Select and Design the Activity

What activity will meet your desired outcomes?

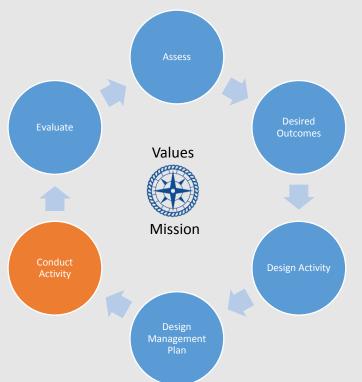
- Educational progression
- Timing
- Site selection
- Resources needed?
- Learning styles within the group
- Roles of the instructors/guides






Design the Management Plan

- Framing
 - Boundaries, outcomes, seed planting
- Activity
 - Moving site, stationary site, or both?
 - Transition zones
 - Instructor positioning for actionable supervision
- Closing
 - Ideas to debrief the activity
 - Consider how you might tie it into previous or future activities on the course



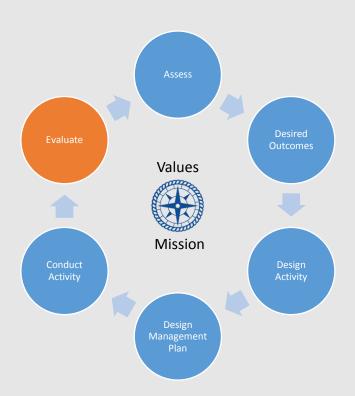


Luke O'Neill

Conduct the Activity

Execute your management plan, staying flexible and vigilant

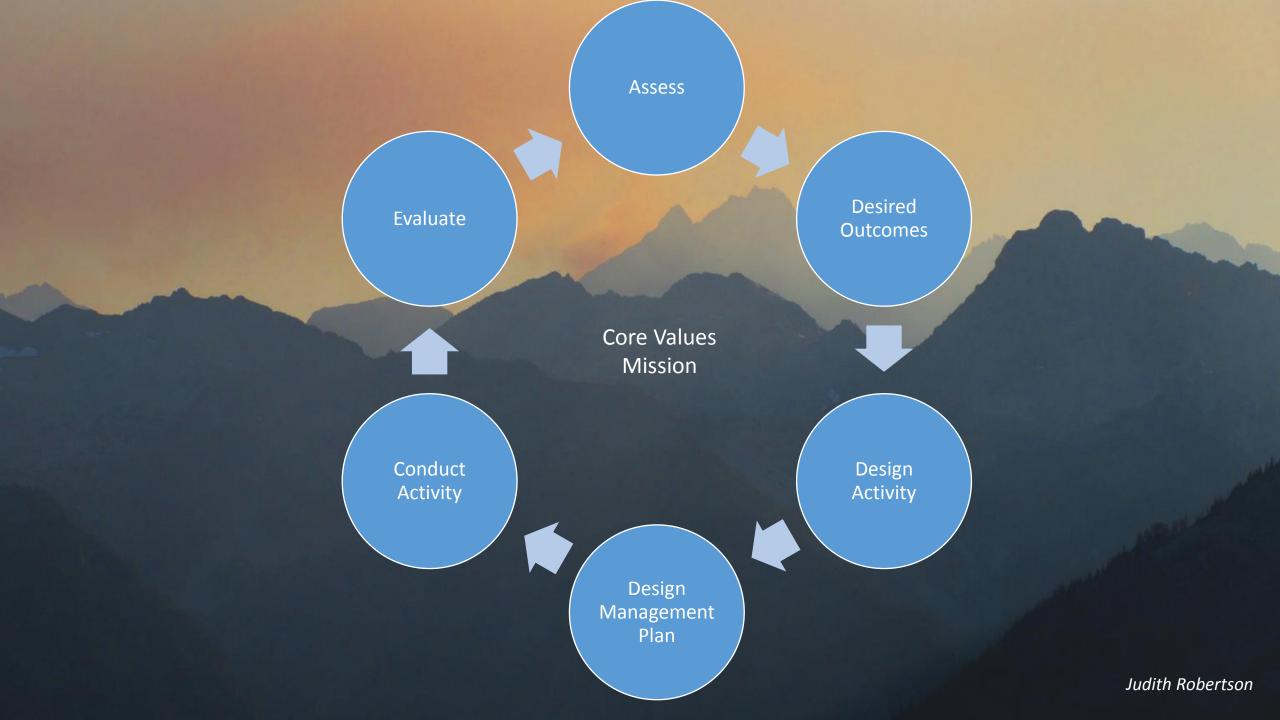
- Frame the activity
- Observe
- Intervene when needed
- Watch for transition zones
- Close the activity and debrief based off of what happened





Evaluate

- Were the desired outcomes met?
- How did the activity support your mission?
- Were there near misses or incidents?
- What went well?
- What would you do differently?
- Any surprises?
- Does this change your assessments?
- Take notes to supplement feedback for participants, staff, and program



Design a lesson plan using the Outcome Model

The mission of The Mountaineers:

"Our mission is to enrich the community by helping people explore, conserve, learn about and enjoy the lands and waters of the Pacific Northwest and beyond."



Sample Lessons/Activities

- Snow School
- Belay Clinic
- Feedback lesson
- Cragging day
- Backcountry rappel
- Snow shelter
- Stove use
- Setting up a tarp
- Solo
- Kayaking across a shipping channel
- Playing "hot seat" at a campfire
- Use of a throwbag
- Chose your own!