| Hiking & B | Backpacking | Incidents b | v Category |
|------------|-------------|-------------|------------|
|------------|-------------|-------------|------------|

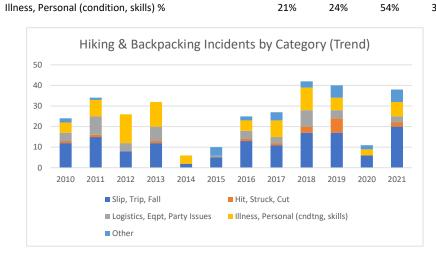
| | 2010 | 2011 | 2012 | 2013 | 2014 | 2015 | 2016 | 2017 | 2018 | 2019 | 2020 | 2021 |
|--------------------------------------|------|------|------|------|------|------|------|------|------|------|------|------|
| Slip, Trip, Fall | 12 | 15 | 8 | 12 | 2 | 5 | 13 | 11 | 17 | 17 | 6 | 20 |
| Hit, Struck, Cut | 1 | 1 | | 1 | | | 1 | 1 | 3 | 7 | | 2 |
| Logistics, Eqpt, Party Issues | 4 | 9 | 4 | 7 | | 1 | 4 | 3 | 8 | 4 | | 3 |
| Illness, Personal (cndtng, skills) | 5 | 8 | 14 | 12 | 4 | | 5 | 8 | 11 | 6 | 3 | 7 |
| Other | 2 | 1 | | | | 4 | 2 | 4 | 3 | 6 | 2 | 6 |
| Total | 24 | 34 | 26 | 32 | 6 | 10 | 25 | 27 | 42 | 40 | 11 | 38 |
| Slip, Trip, Fall % | 50% | 44% | 31% | 38% | 33% | 50% | 52% | 41% | 40% | 43% | 55% | 53% |
| Hit, Struck, Cut % | 4% | 3% | 0% | 3% | 0% | 0% | 4% | 4% | 7% | 18% | 0% | 5% |
| Logistics, Equipment, Party Issues % | 17% | 26% | 15% | 22% | 0% | 10% | 16% | 11% | 19% | 10% | 0% | 8% |

38%

67%

0%

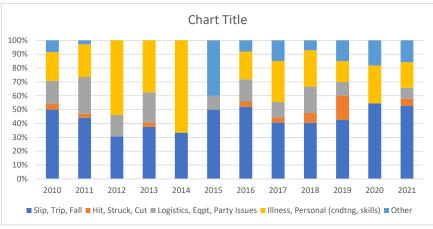
20%



21%

24%

54%



30%

26%

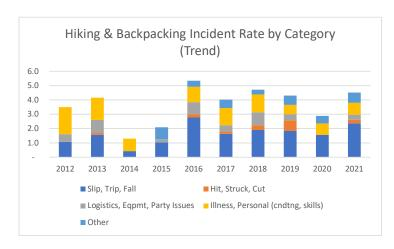
Through Dec 2021

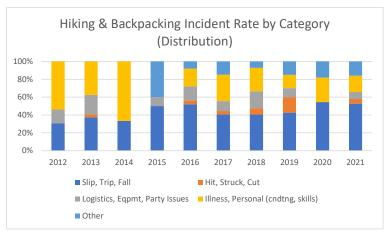
15%

27%

18%

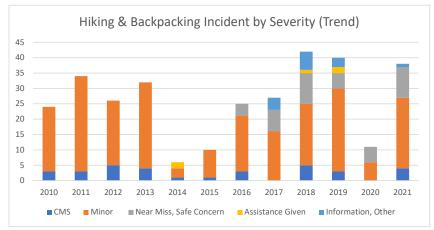
| | 2012 | 2013 | 2014 | 2015 | 2016 | 2017 | 2018 | 2019 | 2020 | 2021 |
|------------------------------------|------|------|------|------|------|------|------|------|------|------|
| Slip, Trip, Fall | 1.1 | 1.6 | 0.4 | 1.0 | 2.8 | 1.6 | 1.9 | 1.8 | 1.6 | 2.4 |
| Hit, Struck, Cut | - | 0.1 | - | - | 0.2 | 0.1 | 0.3 | 0.8 | - | 0.2 |
| Logistics, Eqpmt, Party Issues | 0.5 | 0.9 | - | 0.2 | 0.9 | 0.4 | 0.9 | 0.4 | - | 0.4 |
| Illness, Personal (cndtng, skills) | 1.9 | 1.6 | 0.9 | - | 1.1 | 1.2 | 1.2 | 0.6 | 0.8 | 0.8 |
| Other | - | - | - | 0.8 | 0.4 | 0.6 | 0.3 | 0.6 | 0.5 | 0.7 |
| Total | 3.5 | 4.2 | 1.3 | 2.1 | 5.3 | 4.0 | 4.7 | 4.3 | 2.9 | 4.5 |
| Slip, Trip, Fall | 31% | 38% | 33% | 50% | 52% | 41% | 40% | 43% | 55% | 53% |
| Hit, Struck, Cut | 0% | 3% | 0% | 0% | 4% | 4% | 7% | 18% | 0% | 5% |
| Logistics, Eqpmt, Party Issues | 15% | 22% | 0% | 10% | 16% | 11% | 19% | 10% | 0% | 8% |
| Illness, Personal (cndtng, skills) | 54% | 38% | 67% | 0% | 20% | 30% | 26% | 15% | 27% | 18% |
| Other | 0% | 0% | 0% | 40% | 8% | 15% | 7% | 15% | 18% | 16% |

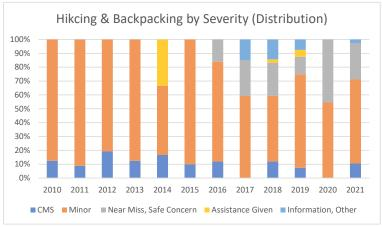




Through Dec 2021

| | 2010 | 2011 | 2012 | 2013 | 2014 | 2015 | 2016 | 2017 | 2018 | 2019 | 2020 | 2021 |
|---------------------------|------|------|------|------|------|------|------|------|------|------|------|------|
| CMS | 3 | 3 | 5 | 4 | 1 | 1 | 3 | 0 | 5 | 3 | 0 | 4 |
| Minor | 21 | 31 | 21 | 28 | 3 | 9 | 18 | 16 | 20 | 27 | 6 | 23 |
| Near Miss, Safe Concern | 0 | 0 | 0 | 0 | 0 | 0 | 4 | 7 | 10 | 5 | 5 | 10 |
| Assistance Given | 0 | 0 | 0 | 0 | 2 | 0 | 0 | 0 | 1 | 2 | 0 | 0 |
| Information, Other | 0 | 0 | 0 | 0 | 0 | 0 | 0 | 4 | 6 | 3 | 0 | 1 |
| Total | 24 | 34 | 26 | 32 | 6 | 10 | 25 | 27 | 42 | 40 | 11 | 38 |
| CMS % | 13% | 9% | 19% | 13% | 17% | 10% | 12% | 0% | 12% | 8% | 0% | 11% |
| Minor % | 88% | 91% | 81% | 88% | 50% | 90% | 72% | 59% | 48% | 68% | 55% | 61% |
| Near Miss, Safe Concern % | 0% | 0% | 0% | 0% | 0% | 0% | 16% | 26% | 24% | 13% | 45% | 26% |
| Assistance Given % | 0% | 0% | 0% | 0% | 33% | 0% | 0% | 0% | 2% | 5% | 0% | 0% |
| Information, Other % | 0% | 0% | 0% | 0% | 0% | 0% | 0% | 15% | 14% | 8% | 0% | 3% |





| | 2012 | 2013 | 2014 | 2015 | 2016 | 2017 | 2018 | 2019 | 2020 | 2021 |
|-------------------------|------|------|------|------|------|------|------|------|------|------|
| CMS | 0.7 | 0.5 | 0.2 | 0.2 | 0.6 | - | 0.6 | 0.3 | - | 0.5 |
| Minor | 2.8 | 3.6 | 0.6 | 1.9 | 3.8 | 2.4 | 2.2 | 2.9 | 1.6 | 2.7 |
| Near Miss, Safe Concern | - | - | - | - | 0.9 | 1.0 | 1.1 | 0.5 | 1.3 | 1.2 |
| Assistance Given | - | - | 0.4 | - | - | - | 0.1 | 0.2 | - | - |
| Information, Other | - | - | - | - | - | 0.6 | 0.7 | 0.3 | - | 0.1 |
| Total | 3.5 | 4.2 | 1.3 | 2.1 | 5.3 | 4.0 | 4.7 | 4.3 | 2.9 | 4.5 |
| CMS | 19% | 13% | 17% | 10% | 12% | 0% | 12% | 8% | 0% | 11% |
| Minor | 81% | 88% | 50% | 90% | 72% | 59% | 48% | 68% | 55% | 61% |
| Near Miss, Safe Concern | 0% | 0% | 0% | 0% | 16% | 26% | 24% | 13% | 45% | 26% |
| Assistance Given | 0% | 0% | 33% | 0% | 0% | 0% | 2% | 5% | 0% | 0% |
| Information, Other | 0% | 0% | 0% | 0% | 0% | 15% | 14% | 8% | 0% | 3% |

