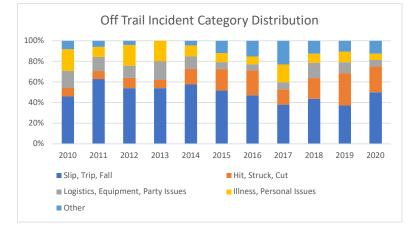
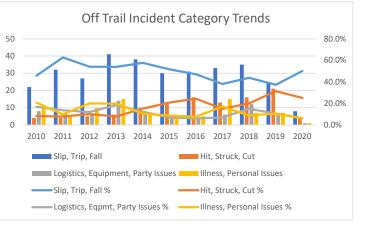
Number of Incidents by TYPE for Off Trail Activities

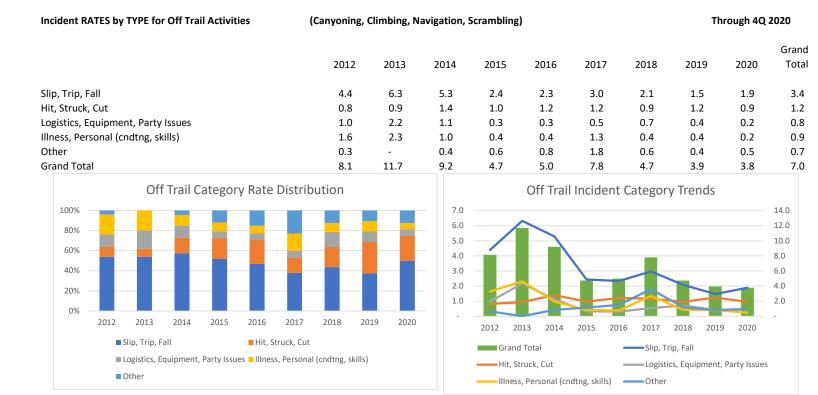
(Canyoning, Climbing, Navigation, Scrambling)

Through 4Q 2020

	2010	2011	2012	2013	2014	2015	2016	2017	2018	2019	2020	Grand Total
Slip, Trip, Fall	22	32	27	41	38	30	31	33	35	25	8	322
Hit, Struck, Cut	4	4	5	6	10	12	16	13	16	21	4	111
Logistics, Equipment, Party Issues	8	7	6	14	8	4	4	6	12	7	1	77
Illness, Personal Issues	10	5	10	15	7	5	5	15	7	7	1	87
Other	4	3	2	0	3	7	10	20	10	7	2	68
Grand Total	48	51	50	76	66	58	66	87	80	67	16	665
Slip, Trip, Fall %	45.8%	62.7%	54.0%	53.9%	57.6%	51.7%	47.0%	37.9%	43.8%	37.3%	50.0%	48.4%
Hit, Struck, Cut %	8.3%	7.8%	10.0%	7.9%	15.2%	20.7%	24.2%	14.9%	20.0%	31.3%	25.0%	16.7%
Logistics, Eqpmt, Party Issues %	16.7%	13.7%	12.0%	18.4%	12.1%	6.9%	6.1%	6.9%	15.0%	10.4%	6.3%	11.6%
Illness, Personal Issues %	20.8%	9.8%	20.0%	19.7%	10.6%	8.6%	7.6%	17.2%	8.8%	10.4%	6.3%	13.1%



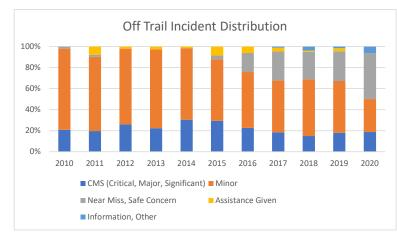


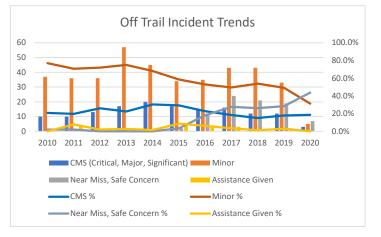


Number if Incidents by SEVERITY for Off Trail Activities (Canyoning, Climbing, Navigation, Scrambling)

Through 4Q 2020

												Grand
	2010	2011	2012	2013	2014	2015	2016	2017	2018	2019	2020	Total
CMS (Critical, Major, Significant)	10	10	13	17	20	17	15	16	12	12	3	145
Minor	37	36	36	57	45	34	35	43	43	33	5	404
Near Miss, Safe Concern	1	1	0	0	0	2	12	24	21	19	7	87
Assistance Given	0	4	1	2	1	5	4	3	1	2	0	23
Information, Other	0	0	0	0	0	0	0	1	3	1	1	6
Total	48	51	50	76	66	58	66	87	80	67	16	665
CMS %	20.8%	19.6%	26.0%	22.4%	30.3%	29.3%	22.7%	18.4%	15.0%	17.9%	18.8%	21.8%
Minor %	77.1%	70.6%	72.0%	75.0%	68.2%	58.6%	53.0%	49.4%	53.8%	49.3%	31.3%	60.8%
Near Miss, Safe Concern %	2.1%	2.0%	0.0%	0.0%	0.0%	3.4%	18.2%	27.6%	26.3%	28.4%	43.8%	13.1%
Assistance Given %	0.0%	7.8%	2.0%	2.6%	1.5%	8.6%	6.1%	3.4%	1.3%	3.0%	0.0%	3.5%
Information, Other %	0.0%	0.0%	0.0%	0.0%	0.0%	0.0%	0.0%	1.1%	3.8%	1.5%	6.3%	0.9%
Total												





Incident RATES by SEVERITY for Off Trail Activities

(Canyoning, Climbing, Navigation, Scrambling)

Through 4Q 2020

Grand Total 1.5 4.3 0.9 0.2 0.1 7.0

	2012	2013	2014	2015	2016	2017	2018	2019	2020
CMS	2.1	2.6	2.8	1.4	1.1	1.4	0.7	0.7	0.7
Minor	5.9	8.8	6.3	2.8	2.6	3.9	2.5	1.9	1.2
Near Miss, Safe Concern	-	-	-	0.2	0.9	2.2	1.2	1.1	1.7
Assistance Given	0.2	0.3	0.1	0.4	0.3	0.3	0.1	0.1	-
Information, Other	-	-	-	-	-	0.1	0.2	0.1	0.2
Total	8.1	11.7	9.2	4.7	5.0	7.8	4.7	3.9	3.8

